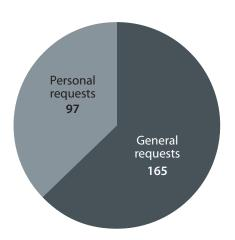


## **Statistics for Q1-Q2 2022**

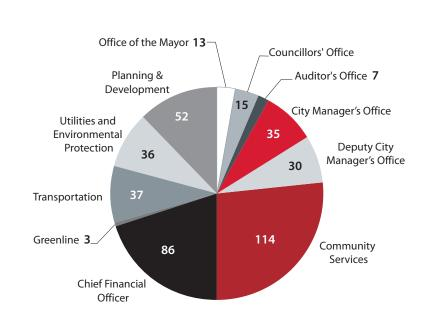
Freedom of Information and Protection of Privacy Act (FOIP)

## Access to information requests received by City Clerk's Access and Privacy

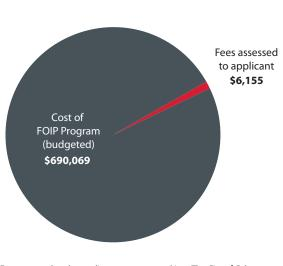


Total requests 262

# Number of access to information requests by department

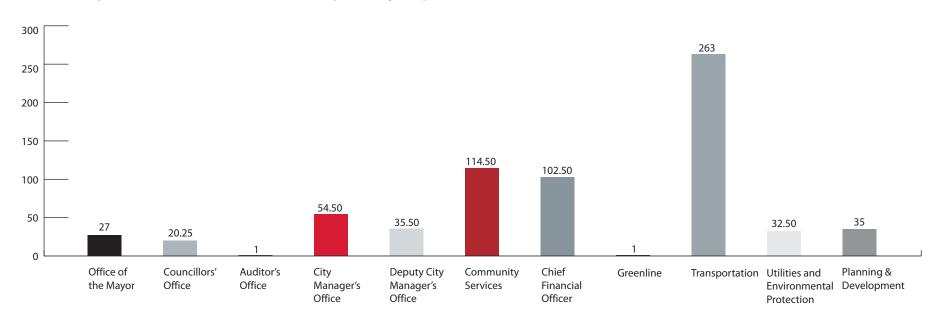


# **Operational cost of City Clerk's Access and Privacy**



\* Fees assessed to the applicant are processed into The City of Calgary

### Hours per access to information request by department



### Access to information requests by applicant source type

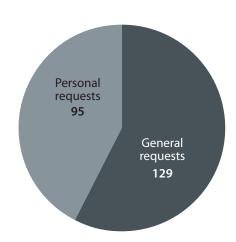
	Academia	Business	Public	Media	Officials	Organization Interest group	Personal	TOTAL
Q1	1	23	55	9	0	4	34	126
Q2	0	43	31	3	0	6	53	136
Total	1	66	86	12	0	10	87	262



## **Statistics for Q3-Q4 2022**

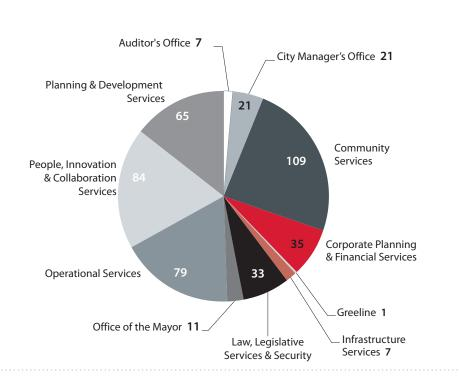
Freedom of Information and Protection of Privacy Act (FOIP)

## Access to information requests received by City Clerk's Access and Privacy

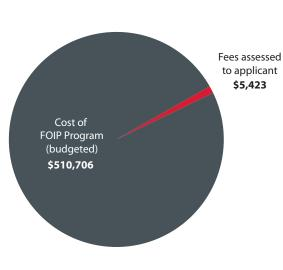


Total requests 224

## Number of access to information requests by department

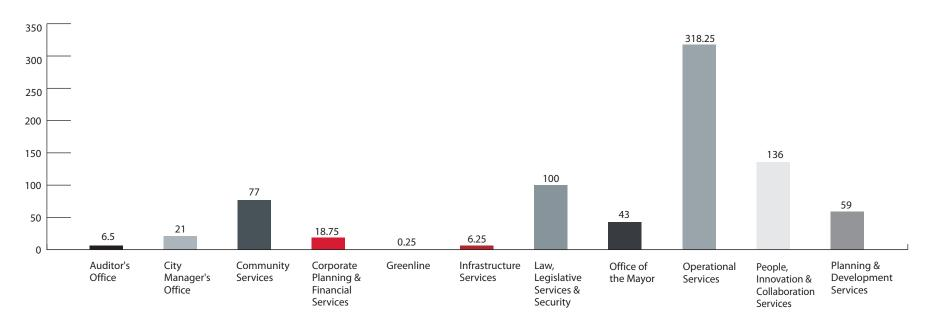


# Operational cost of City Clerk's Access and Privacy



<sup>\*</sup> Fees assessed to the applicant are processed into The City of Calgary

#### Hours per access to information request by department



#### Access to information requests by applicant source type

	Academia	Business	Public	Media	Officials	Organization Interest Group	Personal	TOTAL
Q3	0	26	47	8	0	8	35	124
Q4	0	21	36	3	0	6	34	100
Total	0	47	83	11	0	14	69	224