



Previous Council Direction:

Supporting policies:

- 2000 Pathway and Bikeway Plan
- 2007 Sustainability Principles
- 2008 Bicycle Policy and Needs Report
- 2009 Calgary Transportation Plan
- 2011 Cycling Strategy
- 2014 Complete Streets
- 2014 Centre City Cycle Track Pilot Network
- 2016 Pedestrian Strategy
- Action Plan: "A city that moves" priority





Previous Council Direction:

December 18, 2017 (TT2017-1239)

 That the SPC on Transportation and Transit recommends that Council defer the Cycling Strategy Annual Report, Calgary Pathways and Bikeways Plan Update and the Pedestrian Strategy Update and direct administration to return to SPC on Transportation and Transit no later than Q1 2018.

December 19, 2016 (TT2016-0746)

1. Direct the cycle team to work with the Green Line team to develop an ultimate alignment for the cycle track through the Beltline, including construction phasing if needed and report back to Council on improvements and alignment prior to adopting 12th Avenue SW as a permanent component of the cycle track network.

Background

Cycling Strategy

To make Calgary into a bicycle friendly community

- Plan, design and build more onstreet bikeways
- Maintain bikeways
- Educate, and promote cycling

Pedestrian Strategy

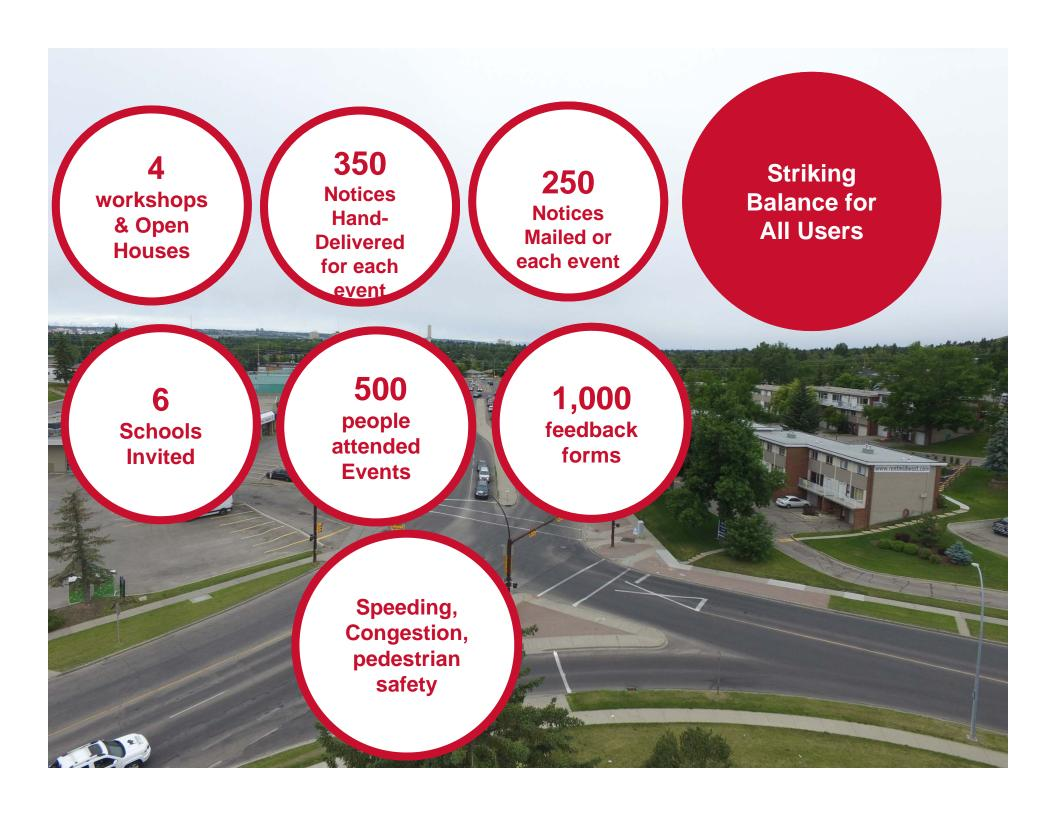
Short term strategy (2016-2018)


- Safety improvements
- Pilot new techniques
- Develop partnerships























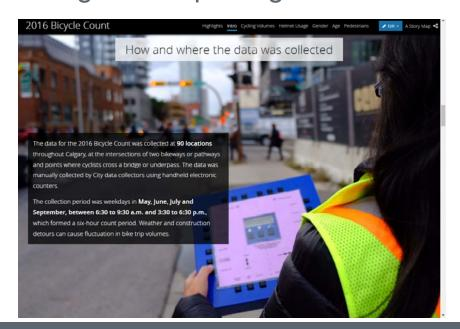






Biannual Bike and Pedestrian Count Report

- 90 city wide locations; 6 hour counts
- 29,000 cyclist trips counted
- **75,000** pedestrian trips counted
- 3% of cyclists were under the age of 18, up from 2% in 2013
- Migrated reporting to online interactive mapping format

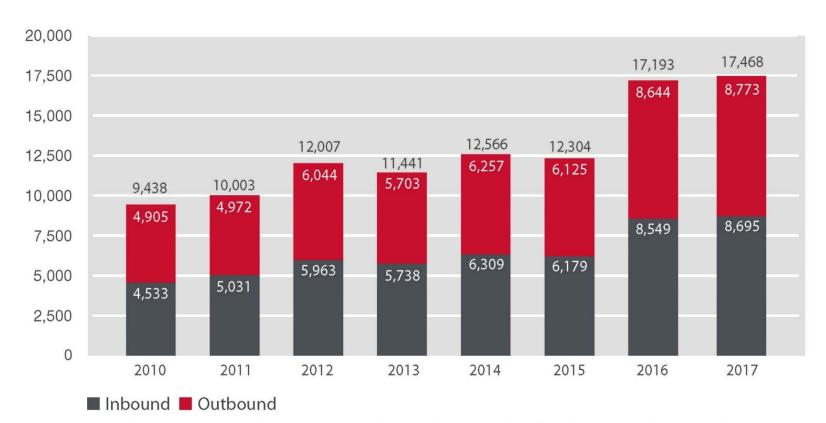






Total Downtown Bicycle Trips

Annual May Count



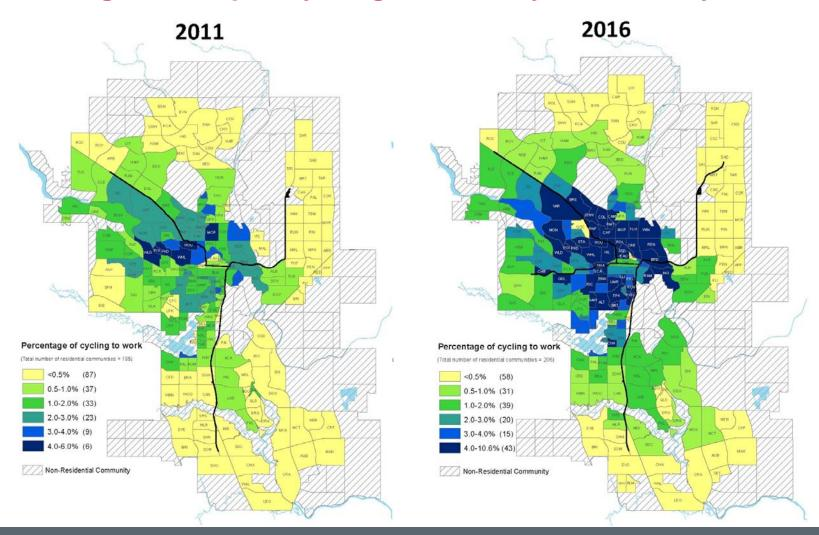
Source: The City of Calgary Central Business District Cordon Count. The total number of bicycles entering and exiting the downtown are counted annually on a weekday in May from 6 a.m. to 10 p.m.

calgary.ca/bikedata



Evaluation

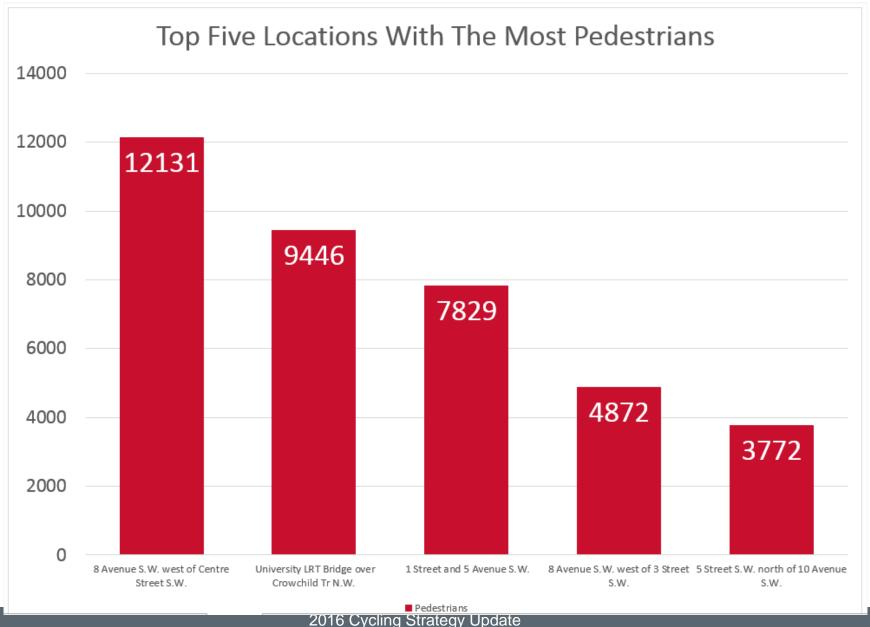
Percentage of People Cycling to Work by Community







Evaluation







Recommendation

That the SPC on Transportation and Transit recommend that Council:

Receive this update for information.

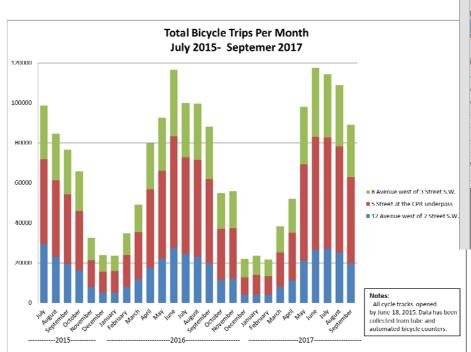


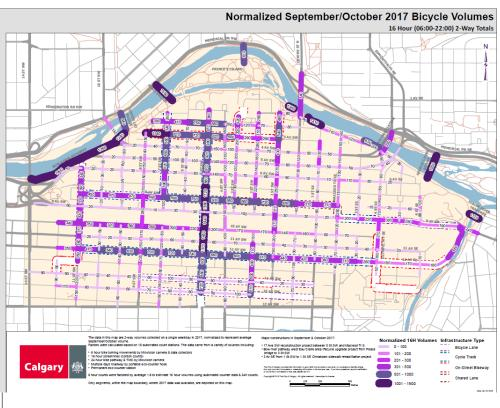




Evaluation

Centre City cycle track network bike trips







Rightsizing Streets





Rightsizing Streets



