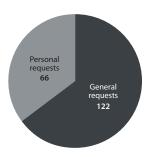


Statistics for Q1-Q2 2017

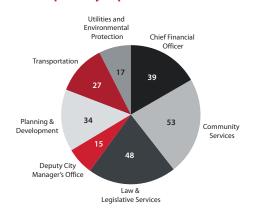
Freedom of Information and Protection of Privacy Act (FOIP)

Access to information requests received by City Clerk's FOIP office



Total requests 188

Number of access to information requests by department

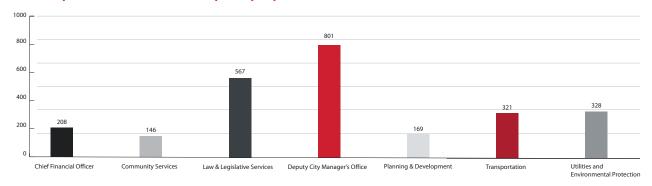


Operational cost of City Clerk's FOIP office



* Fees assessed to the applicant are processed into The City of Calgary general revenue account.

Hours per access to information request by department



Access to information requests by applicant source type

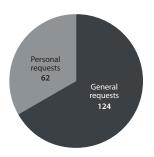
Academia	Business	Interest group	Media	Personal	Public	Total
0	31	2	29	66	60	188



Statistics for Q3-Q4 2017

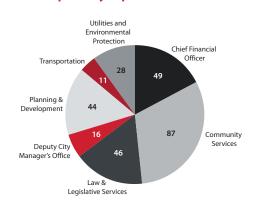
Freedom of Information and Protection of Privacy Act (FOIP)

Access to information requests received by City Clerk's FOIP office



Total requests 186

Number of access to information requests by department

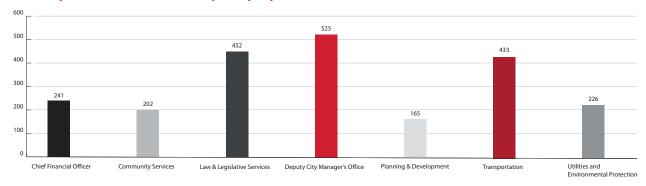


Operational cost of City Clerk's FOIP office



* Fees assessed to the applicant are processed into The City of Calgary general revenue account.

Hours per access to information request by department



Access to information requests by applicant source type

Academia	Business	Public	Media	Officials	Interest group	Personal	Total
0	57	44	15	0	8	62	186