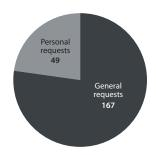


Statistics for Q1-Q2 2018

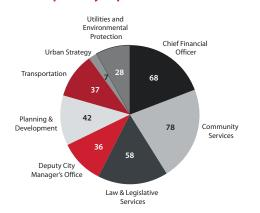
Freedom of Information and Protection of Privacy Act (FOIP)

Access to information requests received by City Clerk's FOIP office



Total requests 216

Number of access to information requests by department

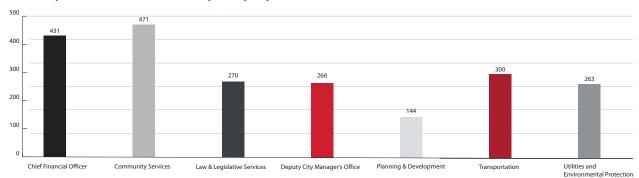


Operational cost of City Clerk's FOIP office



* Fees assessed to the applicant are processed into The City of Calgary general revenue account.

Hours per access to information request by department



Access to information requests by applicant source type

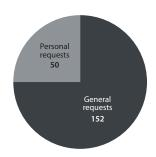
Academia	Business	Public	Media	Officials	Interest group	Personal	Total
1	62	78	17	0	9	49	216



Statistics for Q3-Q4 2018

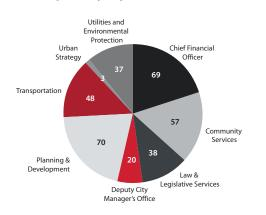
Freedom of Information and Protection of Privacy Act (FOIP)

Access to information requests received by City Clerk's FOIP office




Total requests 202

Number of access to information requests by department

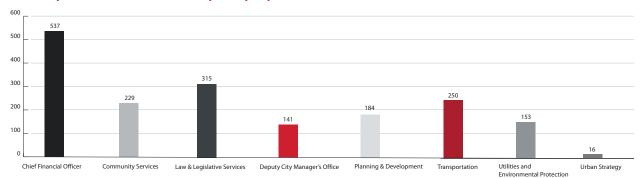


Operational cost of City Clerk's FOIP office



* Fees assessed to the applicant are processed into The City of Calgary general revenue account.

Hours per access to information request by department



Access to information requests by applicant source type

Academia	Business	Public	Media	Officials	Interest group	Personal	Total
5	65	59	14	1	8	50	202