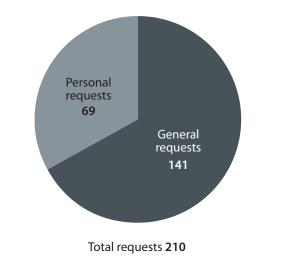


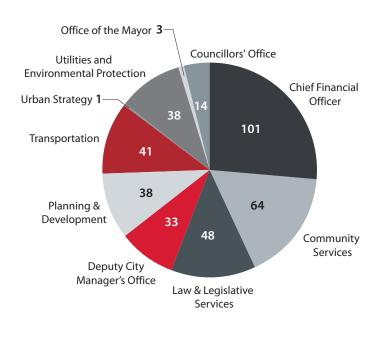
Statistics for Q1-Q2 2019

Freedom of Information and Protection of Privacy Act (FOIP)


Access to information requests received by City Clerk's Access and Privacy



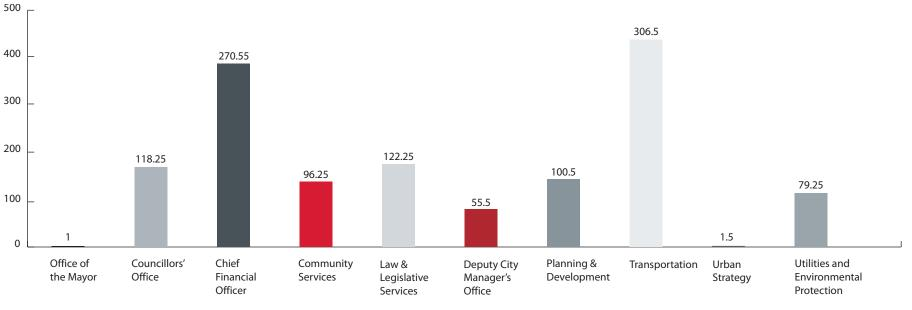
Number of access to information requests by department



Operational cost of City Clerk's Access and Privacy



Hours per access to information request by department



Access to information requests by applicant source type

Academia	Business	Public	Media	Officials	Interest group	Personal	Total
2	65	52	17	0	5	69	210

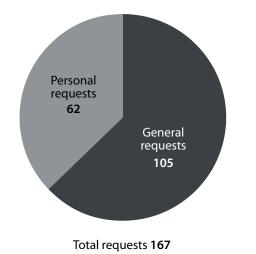


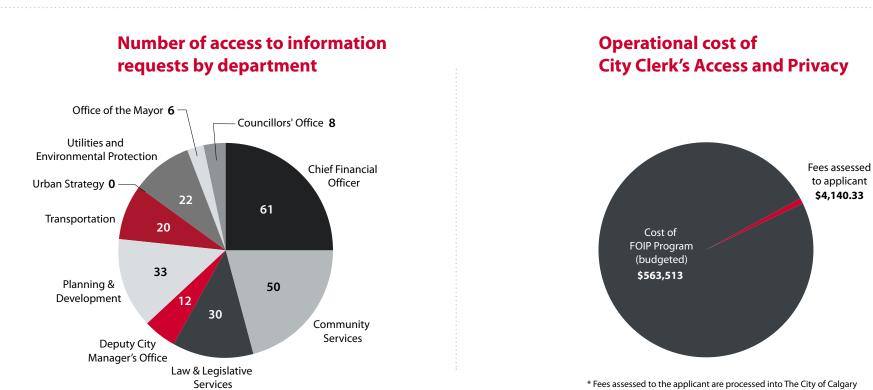
Statistics for Q3-Q4 2019

Freedom of Information and Protection of Privacy Act (FOIP)

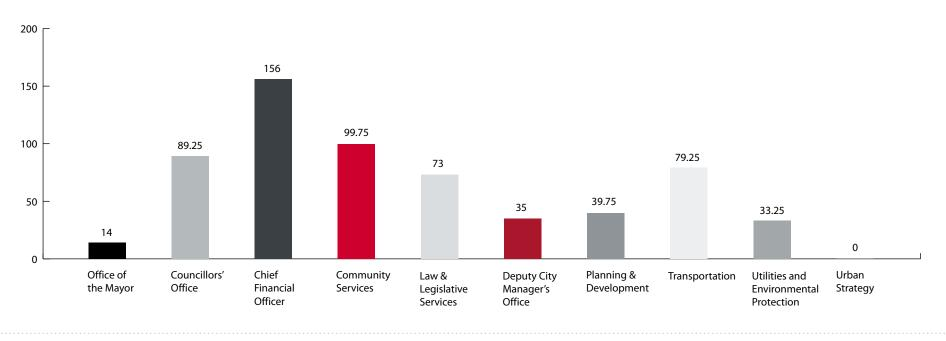
general revenue account.

Access to information requests received by City Clerk's Access and Privacy





Hours per access to information request by department



Access to information requests by applicant source type

Academia	Business	Public	Media	Officials	Interest group	Personal	Total
1	49	42	13	0	0	62	167