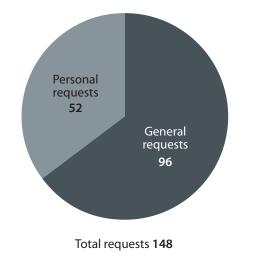


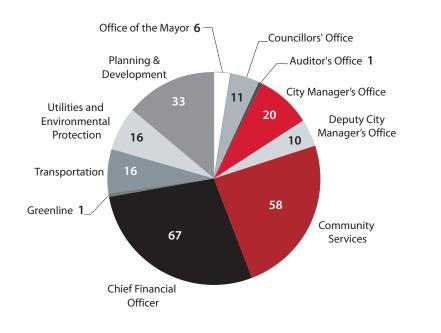
# Statistics for Q1-Q2 2020

Freedom of Information and Protection of Privacy Act (FOIP)

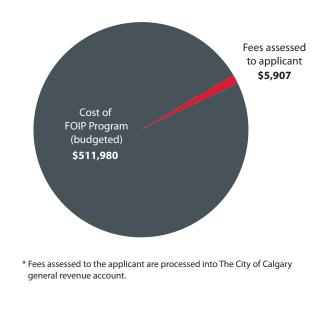
## Access to information requests received by City Clerk's Access and Privacy



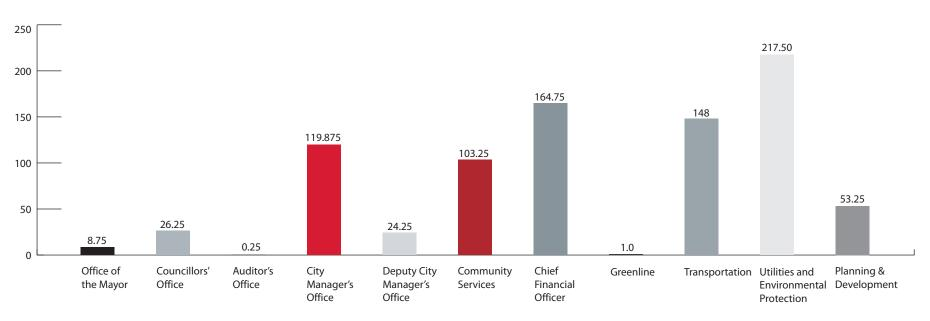
## Number of access to information requests by department



#### Operational cost of City Clerk's Access and Privacy



#### Hours per access to information request by department



#### Access to information requests by applicant source type

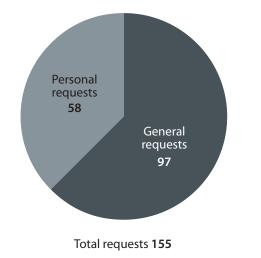
	Academia	Business	Public	Media	Officials	Organization Interest group	Personal	TOTAL
Q1	1	18	28	9	0	3	36	95
Q2	0	17	18	2	0	0	16	53
Total	1	35	46	11	0	3	52	148



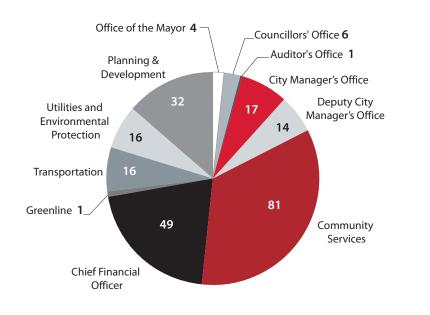
## Statistics for Q3-Q4 2020

Freedom of Information and Protection of Privacy Act (FOIP)

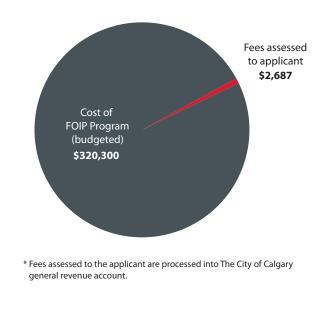
## Access to information requests received by City Clerk's Access and Privacy



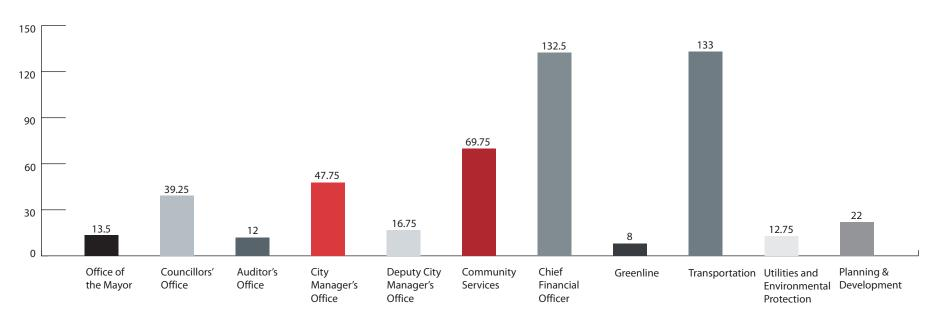
### Number of access to information requests by department



### Operational cost of City Clerk's Access and Privacy



#### Hours per access to information request by department



#### Access to information requests by applicant source type

	Academia	Business	Public	Media	Officials	Organization Interest group	Personal	TOTAL
Q3	2	30	22	0	0	2	32	88
Q4	0	13	25	2	1	0	26	67
Total	2	43	47	2	1	2	25	155